

# PBS

Specialists in plastic building products

**ONLINE • IN-BRANCH • DELIVERY TO SITE** 

www.pbsanglia.co.uk

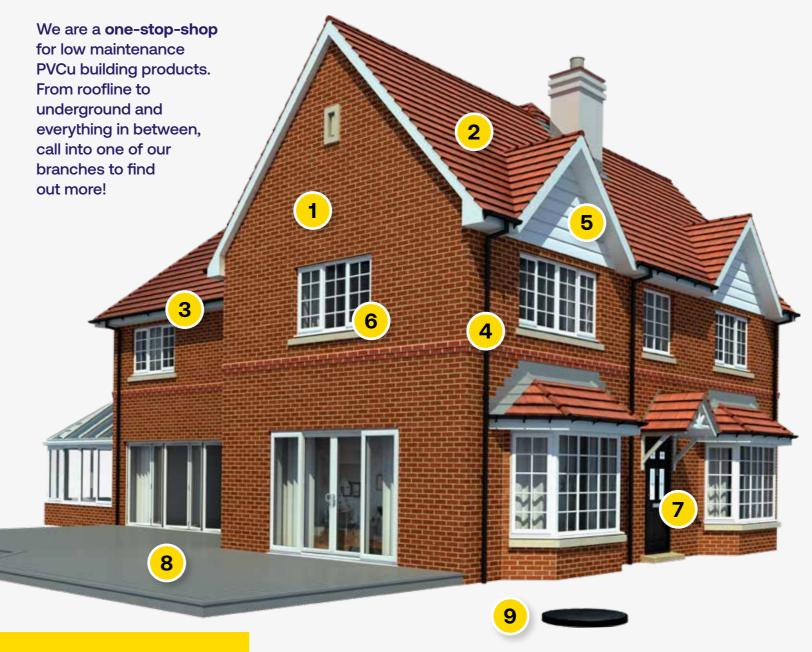
INTERNAL WALL PANELS | ROOFING | ROOFLINE | RAINWATER | EXTERNAL CLADDING WINDOWS | COMPOSITE DOORS | COMPOSITE DECKING | DRAINAGE



With many years of dedicated service in the trade and a strong presence of 4 local branches, it's safe to say we truly understand what's important to your business and your customers. Add to this our extensive product range and industry expertise there really is no reason to go anywhere else!

- ✓ Complete range of plastic building products
- ✓ Branches where you need them
- ✓ Stock levels you can be sure of
- ✓ Quality products you and your customers can rely on
- Expert teams on hand to help
- ✓ Free local delivery on orders over £100 (Ex. VAT)
- ✓ Cash & credit accounts available

Our in-branch teams are what really sets us apart - at every PBS branch you'll find friendly, expert staff on-hand to help and willing to go that extra mile to ensure that we do the best for *your* business.



- 1 INTERNAL WALL PANELS
- 2 ROOFING
- (3) ROOFLINE
- 4 RAINWATER
- 5 EXTERNAL CLADDING
- 6 WINDOWS
- 7 COMPOSITE DOORS
- 8 COMPOSITE DECKING
- 9 DRAINAGE

FOLLOW US ON OUR SOCIAL MEDIA CHANNELS FOR INFO ON NEW PRODUCTS, EVENTS & SPECIAL OFFERS!







## INTERNAL WALL PANELS

Wall and shower panels are proving to be a huge hit with a range of end-users; homeowners, developers, social housing providers and commercial property owners. They are perfect for retro-fitting projects (they can even be fitted over existing tiles) but also provide a quick and clean installation on newly built walls.

- ✓ Quick and easy-to-fit
- ✓ Easy-to-clean
- Matching trims
- ✓ Huge range of designs in stock
- ✓ Gloss, matt and satin finishes

Panels are also available for kitchens and ceilings and we stock a range of matching trims and high quality adhesives and sealants.



### WHITE STONE

Open v-groove joint tile

- 300mm x 600mm (image shown)
- 170mm x 1200mm

Tongue & groove flush fit joint panel

■ 600mm x 2600mm

### **CEILING PANELS**



GLOSS WHITE 2 SILVER STRIP

Available in two sizes: 2600 x 200 x 6mm & 4000 x 200 x 6mm

### SHOWER PANELS 2400mm x 1000mm x 10mm (Length x Width x Thickness)



MINERAL







NORDIC



### **WALL PANELS**



PORTLAND

WHITE CABIN 2600mm x 500mm x 6mm



**NEW YORK GREY** 2600mm x 500mm x 6mm



**BIANCO SPINO** 2600mm x 500mm x 6mm



RUSTIC WOOD 2600mm x 375mm x 8mm



2600mm x 250mm x 5mm



2600mm x 250mm x 5mm



MANHATTAN 2600mm x 375mm x 8mm

# ROOFING

Our range of roofing systems includes options for many roof configurations and your customers requirements.

We stock Flex-R ClassicBond one-piece EPDM rubber roofing system - the best on the market - plus all the accessories needed to lay and fit to your roof.

- ✓ Quick and easy to install
- ✓ No specialist tools required
- ✓ No joins which prevents leaks
- ✓ Fire safety tested to UK standard TS 1187 Test 4 in accordance with BS-EN 13501-5

Glass re-inforced plastic (GRP) roofing is also a great option for flat roofs. We stock ResTec's GRP Roof 1010 and Flexitech 2020 with matching trims.

### **Res-Tec GRP Roofing**



Our GRP ranges provide long-lasting waterproof protection and are the perfect solution for flat roof and repair projects. No joints, no welds, no weak points.



Roof kit contains: GRP roof 101 base resin 14kg, top coat 7kg, liquid catalyst 1kg, mixing buckets x2, taping mat 18m, finishing tissue, 150mm wide and GRP roof 1010 application manual. Pack 2 contents: 450g/m² chopped strand fibreglass matt 11m² roll.

### **Polycarbonate Sheeting**



For projects requiring a glass-like finish, polycarbonate sheeting is perfect and a great option for carports, greenhouses, garages and lean-to's.

### Flex-R ClassicBond







We are proud to be a stockist of Flex-R ClassicBond® EPDM flat roofing system. This roofing membrane is economical and does not require any special tools or installation equipment and under normal service conditions, the system will provide a durable waterproof covering with a service life of at least 35 years.

The ClassicBond® EPDM membrane can be used on new singleply roofs and re-roofing applications and, unlike some flat roof membranes on the market, it achieves Broof T4 fire ratings.

- ✓ Professional grade EPDM membrane
- ✓ Available in 1.2mm & premium 1.5mm thickness
- ✓ Widths up to 15m
- ✓ Lengths up to 30.5m for faster installations and less seaming
- ✓ Full adhered application allows for installation on roof slopes up to 10°
- BBA certified, CE marked and hold BROOF(t4) fire ratings.

Interested in
Classic Bond
training?
Contact your
local branch for
details of the next
training day!




### **Roof Lanterns**

Flood you flat-roof extension or conservatory project with natural light using our beautiful roof lanterns.

Simple, stylish PVCu or aluminium roof lanterns, perfect for any style of home. Designed to have less gazing bars and more glass area, maximizing daylight.





# ROOFLINE

We offer a full range of quality PVCu soffits, fascia and capping boards plus trims, ventilators and additional accessories. Our range includes plain white, solid colour anthracite grey and black as well as woodgrain finish foils in anthracite grey, black ash, mahogany, sherwood and rosewood.

Our roofline products are all backed by guarantees and with our many years of experience, we can give you the confidence to buy your roofing products from PBS.


### Ask in branch about our extensive range of roofline products

- Ogee and bullnose fascia
- Decorative fascia and finials
- Vented soffits
- Dry verge systems



# **KESTREL**

### **603 SOFFIT - GENERAL PURPOSE BOARDS**



### **PUSH FIT HOLLOW SOFFIT**





### 605 REVEAL LINER - FASCIA CAPPING BOARDS 9MM



Solid colours are available in widths: 175mm, 200mm, 225mm, 405mm at 5m lengths. More sizes are available in Brilliant White.

Woodgrain colours are available in widths 160mm, 185mm, 210mm, 235mm, 260mm, 310mm and 415mm at 5m lengths.

# SOLID COLOURS WOODGRAIN COLOURS BRILLIANT WHITE BLACK BLACK BLACKGRAIN ROSEWOOD

SHERWOOD

ANTHRACITE GREY

K16 SQUARE FASCIA BOARDS 16MM

16mm load-bearing, square fascia board with 36mm return leg. Allows direct fixing of rainwater systems without needing timber support.

A choice of woodgrain and solid colours, 5m lengths available in widths: 150mm, 175mm, 200mm, 225mm, 250mm, 400mm.

More sizes are available in limited colours.





# RAINWATER

When it rains, it pours and that's why we understand where and when you need the right rainwater products!

As a leading supplier of rainwater products for many years, we have all the products you need, whether it's for a quick maintenance repair job or to fit a multiple housing project or commercial premises, we have exactly what you need, when and where you need it.

We understand that rainwater products need to perform and last, therefore we only sell the highest quality gutter, downpipes and fittings, so you can be sure your customer's will be happy with your service.

- ✓ Wide range of capacities
- Easy-to-fit
- ✓ Complete range of colour matched fittings
- ✓ Tough and durable
- ✓ Lightweight for ease of storage and transportation
- ✓ High gloss finish
- ✓ British Standard Kitemarked\*

### **GUTTERING**

# SUPERDEEP 170 GUTTER 4M LENGTHS



SuperDeep 170

Kayflow SuperDeep 170 is a super tough, high capacity gutter for use on commercial buildings, hotels, flats and any structure that has a large rough area

### CAST IRON EFFECT GUTTER 4M LENGTHS

Deep Flow



Complete cast iron system with matching round and square down pipes.

\* Kitemark does not apply to cast iron effect.

### ASK IN-BRANCH FOR MORE DETAILS ON OUR FULL RAINWATER RANGE











### **DOWN PIPES**



Round down pipe for use with half round, square, ogee and deep guttering.



Square down pipe for use with square and ogee guttering.





### **Looking for cladding advice?**

Call your local PBS branch today who are on hand to help.


### **EXTERNAL CLADDING**

With a wide range of exterior cladding options for trade or DIY customers, PBS can supply you with the highest quality external cladding boards to get your project done.

We carry two popular brands of external cladding, HardiePlank®, fibre cement boards and Kestrel cellular PVC offering you a wide choice to suit your project needs.

Our branch teams are on hand to offer advice and provide no obligation quotes.

- ✓ UV and weather resistant
- ✓ No need for painting
- ✓ Protects soffits
- Stylish appearance
- ✓ Low maintenance



KESTREL KAVEX TEXTURED CLADDING	SIZE AVAILABLE
TEXTURED SHIPLAP CLADDING	150mm
DOUBLE TEXTURED SHIPLAP CLADDING	300mm
DOUBLE TEXTURED FEATHER EDGE CLADDING	270mm
TEXTURED V JOINT CLADDING	150mm
WHITE GREY SAND BLUE	CREAM
KESTREL WOODGRAIN CLADDING	SIZE AVAILABLE
SHIPLAP CLADDING	150mm
OPEN V JOINT CLADDING	100mm
BRILLIANT WHITE ROSEWOOD	BLACKGRAIN
MAHOGANY ANTHRACITE GREY	

### Hardie® Plank Cladding

### **Hardie**Plank<sup>®</sup>

James Hardie fibre cement products are built to last. It's the go to façade for builders, homeowners and architects worldwide. Hardie® Plank cladding creates a classic finish for any home and convinces with a high-quality finish.

The Hardie® Plank fibre cement range is available in two textures and a variety of vibrant colours using ColourPlus Technology - their multi-coat, baked-on finish that gives a durable, fade resistant finish that lasts for years to come.

- 21 colours available
- 2 textures, Cedar or Smooth
- Unique ColourPlus™ Technology finishes
- Non-combustible A2-s1, d0 fire rated





SMOOTH FINISH





The durable, low maintenance weatherboard available at your local branch. As in-branch for more details.

### **FREE DELIVERY** on orders over £100 ex. VAT\*

**DOORS** 

# **COMPOSITE**

Our range of composite doors offers quality and style. Whether it's for a traditional or modern property there is a design to suit. Our branches are able to offer a style to suit your customers taste with a vast range of colours, woodgrain finishes, glass and hardware options.

We make choosing the right composite door for your customers so easy! You or your customer can easily specify one of our eye-catching doors.

### **PICK YOUR STYLE & COLOUR**

Choose from the standard colours or upgrade to the special colours for an additional cost (extended lead time may apply). Other styles are available.







- ✓ Adjustable hinges & weatherbar now included as standard
- ✓ Looks like wood without the maintenance
- Choice of door styles, colours and hardware
- ✓ 70mm fully reinforced PVCu quality frame
- ✓ High security multipoint locking


Tough, hardwearing GRP

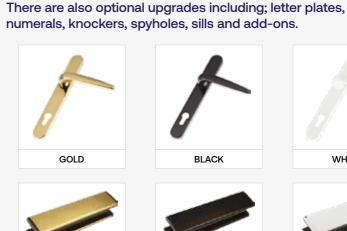
coloured skins 44mm highly insulated foam core



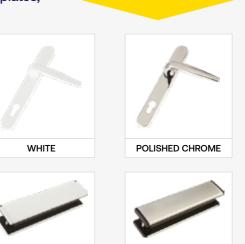








BI ACK



**PAS 24 ENHANCED** 

SECURITY PERFORMANCE

POLISHED CHROME

WHITE

# **BI-FOLD DOORS**

As part of our made-to-order range we also offer fantastic quality PVC and aluminium bi-folds with all the options that your customers expect. Speak to your local branch who are on hand to help specifiy your requirements and manage the whole process through to delivery to your site.



**BI-FOLD DOORS** 

- 10-year manufacturer guarantee
- Inward and outward folding options
- Great thermal efficiency ratings
- Large range of colours and styles to choose from



ALUMINIUM BI-FOLD DOORS

- Multi-point locking mechanisms
- Adjustable hinges and lock keeps
- Building regulation compliant
- Document M compliant
- British standard kitemarked
- Huge range of colours and styles



# WINDOWS

As well as doors we also offer a wide range of stylish and practical windows. Whether you are looking to match with existing windows or doors, or refreshing the whole set - speak to our friendly branch teams who will be able to assist you today.

### **CASEMENT WINDOWS**

Our casement windows are extremely versatile. The myriad options available in terms of glass, handles, and finish, mean you can create a window that is truly unique.

### **FLUSH CASEMENT**

Flush casement windows offer the benefits of a casement window but with a sleek, minimalist design thanks to the casement sitting flush against the frame.

### **TILT AND TURN**

Tilt and turn windows are as practical as they are stylish. You can choose to tilt them to ventilate a room without compromising on security, or you can turn them to open them fully.


### **VERTICAL SLIDE WINDOWS**

Our beautiful vertical slide windows are the ideal modern alternative to traditional timber sash windows. Not only are they perfect for old or listed buildings, but the design can also fit nicely new homes.

### FREE DELIVERY ON ORDERS OVER £100\*



CASEMENT



**FLUSH** 





### **HAVE A QUERY?**

Your local branch is on hand to offer decking advice. Call today!

## **COMPOSITE DECKING**

Our eco-friendly decking from DekBoard is manufactured from a minimum 95% recycled and sustainably sourced materials. We offer a choice of three boards; Essentials Grooved, Woodgrain and Reversible Ribbed and Grooved each with their own characteristics.

### Why choose our decking?

- ✓ Solid, durable boards will not split, warp or crack
- Good slip resistance
- Ideal for gardens or high footfall projects
- ✓ Face fixed like traditional timber decking
- ✓ Matching smooth fascia available
- ✓ Long lasting composite sub-frame also available
- ✓ Structural performance warranties from 10-25 years





- Standard length 3.6m
- Bespoke lengths available between 1.5m & 6m MOQs apply
- 5 colourways with matching poly-top screws



**Essentials Composite Decking** 






\* Essentials range is available in the reversible ribbed & grooved decking colours

### **Ribbed & Grooved Composite Decking**







### **Woodgrain Composite Decking**







### **HAVE A QUERY?**

Your local branch is on hand to offer drainage advice. Call today!

# DRAINAGE

Out of sight for some but never out of mind for us! To complement our rainwater range, we also have a great drainage range to ensure that every aspect of the drainage system that you fit can be relied upon. We offer a complete domestic underground drainage system so you can be sure that we have all the products you need, when you need them.

- Lightweight and durable
- ✓ Easy-to-install
- ✓ Low maintenance
- ✓ Drainage tested to BS EN 1401-1: 2019
- ✓ Soil system tested to BS EN 1329-1: 2014



### **KAYFLOW SOIL SYSTEMS**

- 110mm compatible with most other UK systems
- Comprehensive range
- High gloss PVC-u for low maintenance
- Lightweight, durable and easy to install
- BS EN 1329-1: 2014





### KAYFLOW UNDERGROUND SYSTEM

- 110mm and 160mm
- Easy fit system
- Lightweight
- Durable and impact resistant
- BS EN 1401-1: 2019





### SOIL & UNDERGROUND DRAINAGE SYSTEMS - WE HAVE EVERYTHING YOU NEED TO COMPLETE YOUR PROJECT!



# CONTACT US

### **PBS Norwich**

29-31 Concorde Road Norwich, Norfolk NR6 6BJ

01603 484589 norwich@pbsanglia.co.uk

### PBS Kings Lynn

26-27 Clenchwarton Road East Coast Business Park Kings Lynn, PE34 3LW

01553 772013 kingslynn@pbsanglia.co.uk

### **PBS Thetford**

11 Burrell Way Thetford, Norfolk IP24 3QS

01842 765425 thetford@pbsanglia.co.uk

### **PBS Gorleston**

2 Riverside Road Gorleston, Great Yarmouth NR31 6PX

01493 658659 gorleston@pbsanglia.co.uk

- ✓ Your local building plastics ONE-STOP-SHOP
- Over 2000 PRODUCTS available
- Shop online 24/7
- Cash & credit TRADE ACCOUNTS
- ✓ In-branch PRODUCT EXPERTS on hand to help
- ✓ FREE local delivery on orders over £100 (Ex. VAT)
- Dedicated customer support team on 0800 015 0326























0800 015 0326 www.pbsanglia.co.uk





